







\mathcal{O} 1 of 9 Exhibit

	uI	WC TES ton-		D 	
		gn #			
0	400	813A	r3		
Sheet	1	of	5		
	Clie	ent			
ном	EWO	DOD S	SUITE	S	
	DIVIDEND & POINT WEST COPPELL, TEXAS				
Account Rep.		M	SW/M	AW	
Designer			N	1AB	
Date			8/20	/18	
Арр	orova	al / Da	te		
Client					
Sales					
Estimati	ng				
Art			_		
Enginee			_		
Landlord		n / Da			
R1 KMc elevatio R2-LDB-	8/20 n 09/1)/18: a 0/18:	dd eas		


"E" to brick base revised faces to fco's and added ground light fixtures.



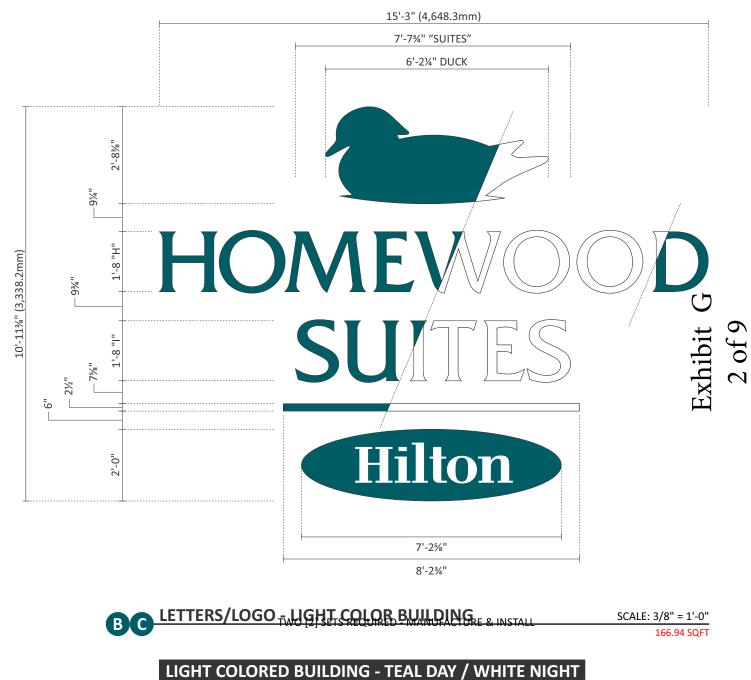
C	Н	A	Ν	D	L	Ε	R
SI	G١	IS					

chandle	ersigns.com				
National Headquarters	14201 Sovereign Road #101 Fort Worth, TX 76155 (214) 902-2000 Fax (214) 902-2044				
San Antonio	17319 San Pedro Avenue Suite 200 San Antonio, TX 78232 (210) 349-3804 Fax (210) 349-8724				
West Coast	3220 Executive Ridge Drive Suite 250 Vista, CA 92081 (760) 734-1708 Fax (760) 734-3752				
Northeast US	2301 River Road Suite 201 Louisville, KY 40206 (502) 897-9800 Cell (502) 554-2575				
Florida	2584 Sand Hill Point Circle Davenport, FL 33837 (863) 420-1100 Fax (863) 424-1160				
Georgia	111 Woodstone Place Dawsonville, GA 30534 (678) 725-8852 Fax (210) 349-8724				
South Texas	PO BOX 125 206 Doral Drive Portland, TX 78374 (361) 563-5599 Fax (361) 643-6533				
This drawing is the property of Chandler Signs, LLC All rights to its use for reproduction are reserved by Chandler Signs, LLC					
FINAL ELECTRICAL CONNECTION BY CUSTOMER					





LIGHT COLORED BUILDING - TEAL DAY / WHITE NIGHT



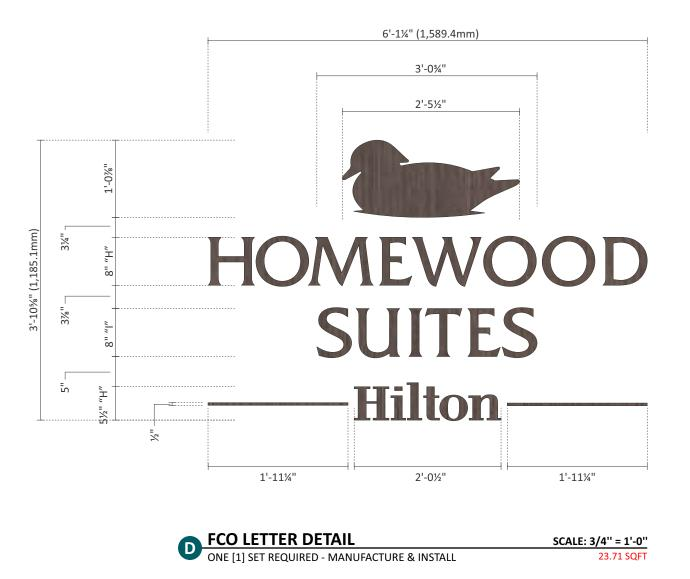
HOMEWOOD SUITES Hilton					
	Desi	gn #			
(0400	813A	r3		
Sheet	2	of	5		
	Clie	ent			
ном	IEWO	DOD	SUITES		
	Add	ress			
		& POIN	NT WEST XAS		
Account Rep.	:	М	SW/MAW		
Designe	r		MAB		
Date			8/20/18		
Ар	prova	ıl / Da	ite		
Client			_		
Sales			_		
Estimati Art	ng				
Enginee	ring				
Landlore					
		ı / Da			
R1 KMc elevatio		/18: a	dd east		
R2-LDB- sf. calc. "E" to b faces to	to all rick b	signs; ase re	; revised evised		

faces to fco's and added ground light fixtures.



chandle	ersigns.com			
National Headquarters	14201 Sovereign Road #101 Fort Worth, TX 76155 (214) 902-2000 Fax (214) 902-2044			
San Antonio	17319 San Pedro Avenue Suite 200 San Antonio, TX 78232 (210) 349-3804 Fax (210) 349-8724			
West Coast	3220 Executive Ridge Drive Suite 250 Vista, CA 92081 (760) 734-1708 Fax (760) 734-3752			
Northeast US	2301 River Road Suite 201 Louisville, KY 40206 (502) 897-9800 Cell (502) 554-2575			
Florida	2584 Sand Hill Point Circle Davenport, FL 33837 (863) 420-1100 Fax (863) 424-1160			
Georgia	111 Woodstone Place Dawsonville, GA 30534 (678) 725-8852 Fax (210) 349-8724			
South Texas	PO BOX 125 206 Doral Drive Portland, TX 78374 (361) 563-5599 Fax (361) 643-6533			
This drawing is the property of Chandler Signs, LLC All rights to its use for reproduction are reserved by Chandler Signs, LLC				





	u	WC TES ton-		D
	Des	ign #		
C	9400	813A	r3	
Sheet	3	of	5	
	Cli	ent		
ном	EW	DOD	SUITE	S
	Add	lress		
DIVIDE CC		& POIN		ST
Account Rep.		M	sw/w	1AW
Designe	r		Ν	ИАВ
Date			8/20)/18
	prova	al / Da	te	
Client				
Sales			_	
Estimati Art	ng			
Enginee	ring			
Landlord	-			
Rev	visio	n / Da	te	
R1 KMc elevatio)/18: a	dd ea	st

R2-LDB-09/10/18: added sf. calc. to all signs; revised "E" to brick base revised faces to fco's and added ground light fixtures.






Cŀ	łΑ	Ν	D	L	E	R
SIG	NS					

chandle	ersigns.com			
National Headquarters	14201 Sovereign Road #101 Fort Worth, TX 76155 (214) 902-2000 Fax (214) 902-2044			
San Antonio	17319 San Pedro Avenue Suite 200 San Antonio, TX 78232 (210) 349-3804 Fax (210) 349-8724			
West Coast	3220 Executive Ridge Drive Suite 250 Vista, CA 92081 (760) 734-1708 Fax (760) 734-3752			
Northeast US	2301 River Road Suite 201 Louisville, KY 40206 (502) 897-9800 Cell (502) 554-2575			
Florida	2584 Sand Hill Point Circle Davenport, FL 33837 (863) 420-1100 Fax (863) 424-1160			
Georgia	111 Woodstone Place Dawsonville, GA 30534 (678) 725-8852 Fax (210) 349-8724			
South Texas	PO BOX 125 206 Doral Drive Portland, TX 78374 (361) 563-5599 Fax (361) 643-6533			
This drawing is the property of Chandler Signs, LLC All rights to its use for reproduction are reserved by Chandler Signs, LLC				
CONN	ELECTRICAL ECTION BY			



CLISTOME

\mathcal{O} 3 of 9 Exhibit



D/F MONUMENT SIGN (HS-M-16) ONE [1] REQUIRED - MANUFACTURE & INSTALL

SCALE: 1" = 1'-0" 43.59 SQFT

HOMEW SUIT —— Hilto	ES		
Design	#		
040081	3Ar3		
Sheet 4 d	of 5		
Client	t		
HOMEWOO	D SUITES		
Addres	5S		
DIVIDEND & P COPPELL,			
Account Rep.	MSW/MAW		
Designer	MAB		
Date	8/20/18		
Approval /	Date		
Client			
Sales			
Estimating			
Art			
Engineering			
Landlord			
Revision /	Date		
R1 KMc 8/20/18 elevation	8: add east		
R2-LDB-09/10/18: added sf. calc. to all signs; revised "E" to brick base revised			

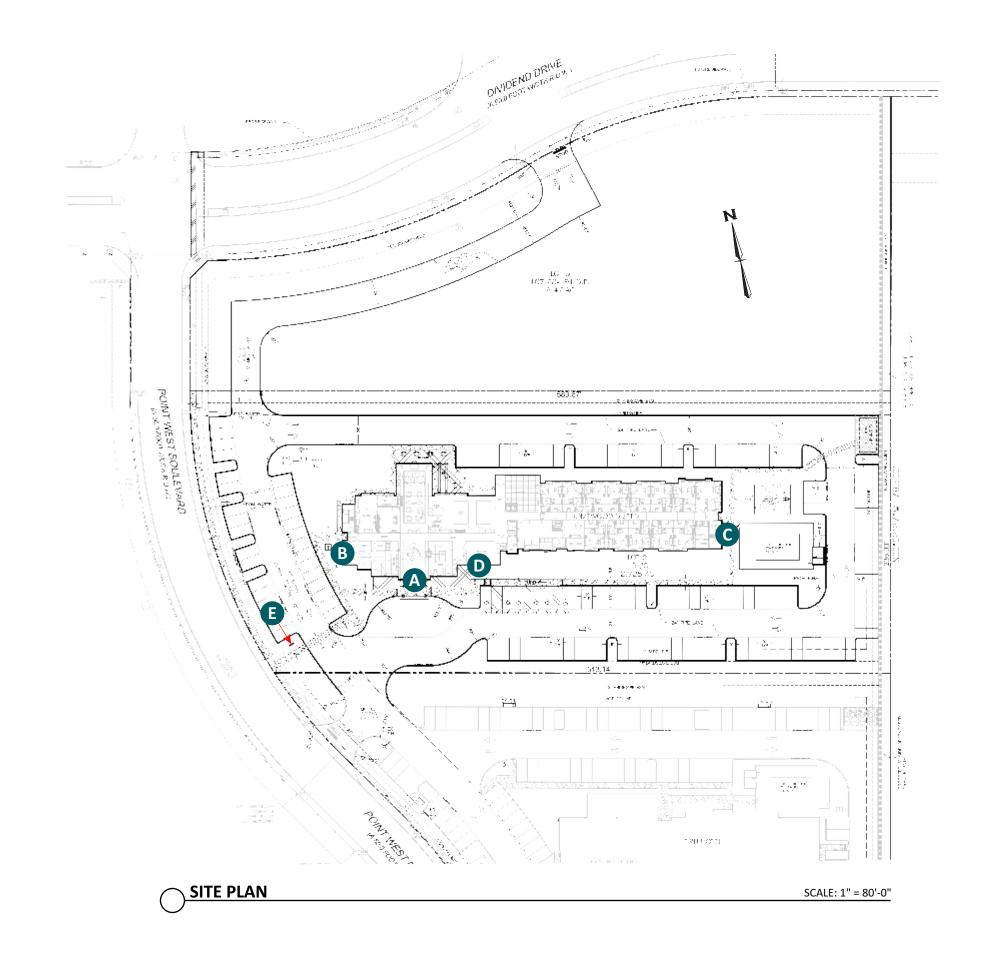
faces to fco's and added ground light fixtures.



CH	A	Ν	D	L	Ε	R
SIG	NS					

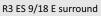
	•			
chandle	ersigns.com			
National Headquarters	14201 Sovereign Road #101 Fort Worth, TX 76155 (214) 902-2000 Fax (214) 902-2044			
San Antonio	17319 San Pedro Avenue Suite 200 San Antonio, TX 78232 (210) 349-3804 Fax (210) 349-8724			
West Coast	3220 Executive Ridge Drive Suite 250 Vista, CA 92081 (760) 734-1708 Fax (760) 734-3752			
Northeast US	2301 River Road Suite 201 Louisville, KY 40206 (502) 897-9800 Cell (502) 554-2575			
Florida	2584 Sand Hill Point Circle Davenport, FL 33837 (863) 420-1100 Fax (863) 424-1160			
Georgia	111 Woodstone Place Dawsonville, GA 30534 (678) 725-8852 Fax (210) 349-8724			
South Texas	PO BOX 125 206 Doral Drive Portland, TX 78374 (361) 563-5599 Fax (361) 643-6533			
This drawing is the property of Chandler Signs, LLC All rights to its use for reproduction are reserved by Chandler Signs, LLC				
CONN	FINAL ELECTRICAL CONNECTION BY CUSTOMER			





HOMEWOOD SUITES 						
	Desi	ign #				
C	400	813A	r3			
Sheet	5	of	5			
		ent				
ном			SUITES			
	ND 8	Iress & POIN LL, TE	NT WEST XAS			
Account Rep.		М	SW/MAW			
Designe	r		MAB			
Date			8/20/18			
Ар	orova	al / Da	ite			
Client						
Sales						
Estimati	ng					
Art						
Enginee						
Landlord	•	n / Da	to			
R1 KMc elevatio	8/20 n)/18: a	ıdd east			
R2-LDB-09/10/18: added sf. calc. to all signs; revised						

st. calc. to all signs; revised "E" to brick base revised faces to fco's and added ground light fixtures.





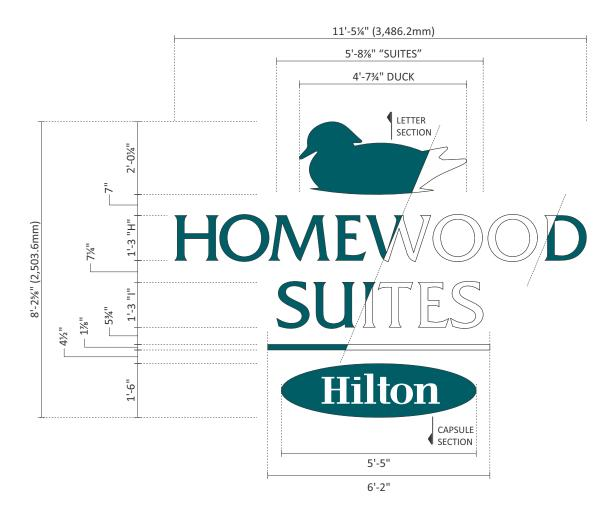
chan	dlersigns.com
	14201 Courseling Bood #101

National Headquarters	14201 Sovereign Road #101 Fort Worth, TX 76155 (214) 902-2000 Fax (214) 902-2044		
San Antonio	17319 San Pedro Avenue Suite 200 San Antonio, TX 78232 (210) 349-3804 Fax (210) 349-8724		
West Coast	3220 Executive Ridge Drive Suite 250 Vista, CA 92081 (760) 734-1708 Fax (760) 734-3752		
Northeast US	2301 River Road Suite 201 Louisville, KY 40206 (502) 897-9800 Cell (502) 554-2575		
Florida	2584 Sand Hill Point Circle Davenport, FL 33837 (863) 420-1100 Fax (863) 424-1160		
Georgia	111 Woodstone Place Dawsonville, GA 30534 (678) 725-8852 Fax (210) 349-8724		
South Texas	PO BOX 125 206 Doral Drive Portland, TX 78374 (361) 563-5599 Fax (361) 643-6533		
This drawing is the property of Chandler Signs, LLC All rights to its use for reproduction are reserved by Chandler Signs, LLC			

FINAL ELECTRICAL CONNECTION BY CUSTOMER

\mathcal{O} Exhibit

5 of 9





LIGHT COLORED BUILDING - TEAL DAY / WHITE NIGHT

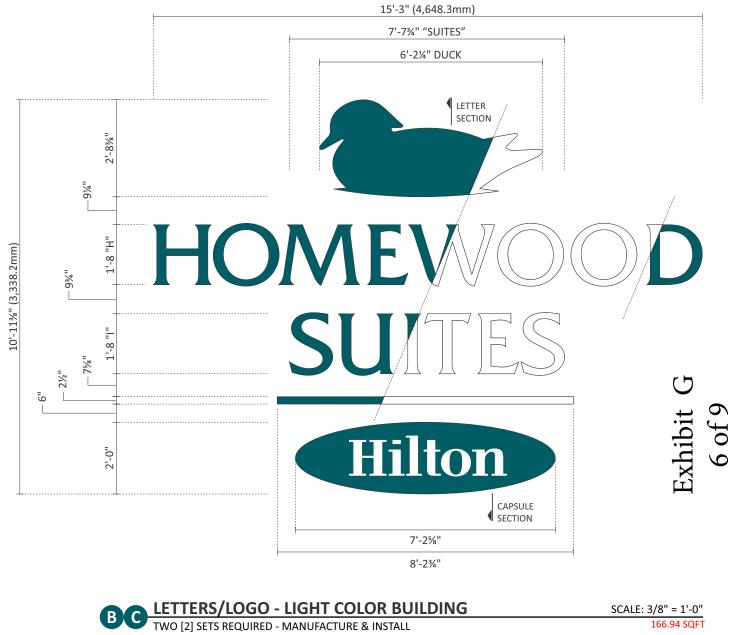
- 5" (127mm) DEEP CHANNEL LETTERS w/ REMOTE POWER SUPPLIES

- .040" (1mm) THICK ALUM. RETURNS w/ .050" (1.3mm) THICK ALUM. CAD-CUT BACKS -RETURNS PAINTED TO MATCH PMS 323c TEAL

- .177" (4.5mm) THICK CYRO SG WRT30 WHITE FACES w/ 1st SURFACE 3M (OR APPROVED EQUIV.) VDN 12661 TEAL DUAL-COLOR VINYL - 1" (25.4mm) GOLD JEWELITE (OR APPROVED EQUIV.) RETAINER TO BE USED PER MANUFACTURER'S RECOMMENDATIONS

- .080" (2mm) THICK ALUM. R-O/S-T CAPSULE FACE & .063" (1.6mm) THICK ALUM. RETURNS PAINTED TO MATCH PMS 323c TEAL

- R-O/S-T COPY BACKED UP w/ .125" (3.2mm) THICK CYRO SG WRT31 WHITE ACRYLIC
- ILLUMINATE w/ WHITE LED'S TO BE INSTALLED PER MANUFACTURER'S RECOMMENDATIONS
- LED POWER SUPPLIES (REMOTE BEHIND WALL)



LIGHT COLORED BUILDING - TEAL DAY / WHITE NIGHT

ALL ILLUMINATED SIGNAGE REQUIRE THE CLIENT'S ELECTRICIAN TO FURNISH & INSTALL A COMPLETE PHOTOCELL AND/OR TIME CLOCK TO ALLOW SIGNS TO OPERATE AT DESIGNATED INTERVALS. HOWEVER, SIGN SHALL NEVER OPERATE ON A 24/7 BASIS.



	U I	WC TES	
	Desi	gn #	
(813A	r3
Sheet	6	of	5
	Cli	ent	
ном	IEWO	DOD	SUITES
	Add	ress	
	END 8		NT WEST XAS
Account Rep.	:	М	SW/MAW
Designe	r		MAB
Date			8/20/18
Ар	prova	al / Da	ite
Client			
Sales			
Estimati	ing		
Art			
Enginee			
Landlor			
Re	visio	n / Da	te
R1 KMc elevatic R2-LDB-	'n	-	
NZ-LUD-	09/1	0/10.	auueu


R2-LDB-09/10/18: added sf. calc. to all signs; revised "E" to brick base revised faces to fco's and added ground light fixtures.

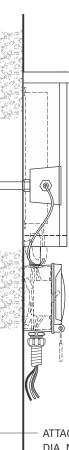


CHA	Ν	D	L	E	R
SIGNS					

· · · ·			
chandle	ersigns.com		
National Headquarters	14201 Sovereign Road #101 Fort Worth, TX 76155 (214) 902-2000 Fax (214) 902-2044		
San Antonio	17319 San Pedro Avenue Suite 200 San Antonio, TX 78232 (210) 349-3804 Fax (210) 349-8724		
West Coast	3220 Executive Ridge Drive Suite 250 Vista, CA 92081 (760) 734-1708 Fax (760) 734-3752		
Northeast US	2301 River Road Suite 201 Louisville, KY 40206 (502) 897-9800 Cell (502) 554-2575		
Florida	2584 Sand Hill Point Circle Davenport, FL 33837 (863) 420-1100 Fax (863) 424-1160		
Georgia	111 Woodstone Place Dawsonville, GA 30534 (678) 725-8852 Fax (210) 349-8724		
South Texas	PO BOX 125 206 Doral Drive Portland, TX 78374 (361) 563-5599 Fax (361) 643-6533		
This drawing is the property of Chandler Signs, LLC All rights to its use for reproduction are reserved by Chandler Signs, LLC			
FINAL ELECTRICAL CONNECTION BY			







${\mathbb C}$ Exhibit σ of \sim

ATTACH TO WALL w/ 1/4" (6.4mm) DIA. NON-CORROSIVE MTG. HARDWARE AS REQUIRED PER WALL CONSTRUCTION

HOMEV SUIT —— Hilte	'ES	
Design	n #	
04008:	13A	r3
Sheet 7	of	5
Clien	it	
номешо	DD S	SUITES
Addre	ss	
DIVIDEND & I COPPELL		
Account Rep.	M	SW/MAW
Designer		MAE
Date		8/20/18
Approval	/ Da	ite
Client		
Sales		
Sales Estimating		
Estimating Art Engineering		
Estimating Art Engineering Landlord		
Estimating Art Engineering	/ Da	te
Estimating Art Engineering Landlord		

faces to fco's and added ground light fixtures.

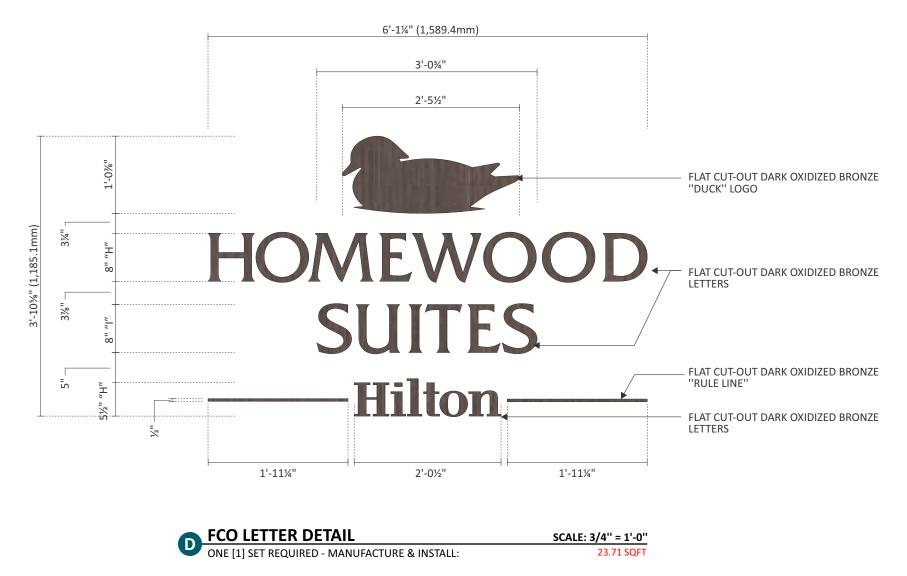
R3 ES 9/18 E surround



CHAI	ND	L	Е	R
SIGNS				

chandle	ersigns.com		
National Headquarters	14201 Sovereign Road #101 Fort Worth, TX 76155 (214) 902-2000 Fax (214) 902-2044		
San Antonio	17319 San Pedro Avenue Suite 200 San Antonio, TX 78232 (210) 349-3804 Fax (210) 349-8724		
West Coast	3220 Executive Ridge Drive Suite 250 Vista, CA 92081 (760) 734-1708 Fax (760) 734-3752		
Northeast US	2301 River Road Suite 201 Louisville, KY 40206 (502) 897-9800 Cell (502) 554-2575		
Florida	2584 Sand Hill Point Circle Davenport, FL 33837 (863) 420-1100 Fax (863) 424-1160		
Georgia	111 Woodstone Place Dawsonville, GA 30534 (678) 725-8852 Fax (210) 349-8724		
South Texas	PO BOX 125 206 Doral Drive Portland, TX 78374 (361) 563-5599 Fax (361) 643-6533		
This drawing is the property of Chandler Signs, LLC All rights to its use for reproduction are reserved by Chandler Signs, LLC			

FINAL ELECTRICAL CONNECTION BY



3/8" (9.5mm) THICK FLAT CUT-OUT DARK OXIDIZED BRONZE GRAPHICS -FLUSH-MOUNT CENTERED IN INSET WALL AREA w/ ALL-THREAD STUDS & SILICONE ADHESIVE AS REQ'D

	UI	WC TES ton		DD
	Desi	ign #		
C	400	813A	r3	
Sheet	8	of	5	
	Cli	ent		
ном	EWG	DOD	SUIT	ES
	Add	ress		
DIVIDE		& POIN		'EST
Account Rep.		М	SW/	MAW
Designe	r			MAB
Date			8/2	20/18
Ар	orova	al / Da	ite	
Client				
Sales				
Estimati	ng		_	
Art				
Enginee Landloro	-		+	
		n / Da	te	

R2-LDB-09/10/18: added sf. calc. to all signs; revised "E" to brick base revised faces to fco's and added ground light fixtures.

R3 ES 9/18 E surround



 \mathcal{O}

of 9

 ∞

Exhibit

chandle	ersigns.com		
National Headquarters	14201 Sovereign Road #101 Fort Worth, TX 76155 (214) 902-2000 Fax (214) 902-2044		
San Antonio	17319 San Pedro Avenue Suite 200 San Antonio, TX 78232 (210) 349-3804 Fax (210) 349-8724		
West Coast	3220 Executive Ridge Drive Suite 250 Vista, CA 92081 (760) 734-1708 Fax (760) 734-3752		
Northeast US	2301 River Road Suite 201 Louisville, KY 40206 (502) 897-9800 Cell (502) 554-2575		
Florida	2584 Sand Hill Point Circle Davenport, FL 33837 (863) 420-1100 Fax (863) 424-1160		
Georgia	111 Woodstone Place Dawsonville, GA 30534 (678) 725-8852 Fax (210) 349-8724		
South Texas	PO BOX 125 206 Doral Drive Portland, TX 78374 (361) 563-5599 Fax (361) 643-6533		
This drawing is the property of Chandler Signs, LLC All rights to its use for reproduction			

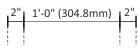
All rights to its use for reproduction are reserved by Chandler Signs, LLC



U

COORDANCE WITH ARTICLE 600 OF THE IONAL ELECTRICAL CODE AND/OR OTHER LICABLE LOCAL CODES. THIS INCLUDES IPER GROUNDING & BONDING OF THE SIGN N WILL BEAR UL LABEL(S).







END VIEW

	UI	WC TES	S	D
	Desi	gn #		
0	0400	813A	r3	
Sheet	9	of	5	
	Clie	ent		
ном	EWO	DOD	SUIT	ES
DIVIDE				EST
Account Rep.		М	sw/i	MAW
Designe	r			MAB
Date			8/2	20/18
	prova	al / Da	ite	
Client				
Sales			_	
Estimati Art	ng			
Enginee	ring			
Landlord				
		ו / Da	te	
R1 KMc elevatio	8/20			ast

R3 ES 9/18 E surround



C	ΗA	N	D	L	E	R
SI	GNS					

chandlersigns.com	
National Headquarters	14201 Sovereign Road #101 Fort Worth, TX 76155 (214) 902-2000 Fax (214) 902-2044
San Antonio	17319 San Pedro Avenue Suite 200 San Antonio, TX 78232 (210) 349-3804 Fax (210) 349-8724
West Coast	3220 Executive Ridge Drive Suite 250 Vista, CA 92081 (760) 734-1708 Fax (760) 734-3752
Northeast US	2301 River Road Suite 201 Louisville, KY 40206 (502) 897-9800 Cell (502) 554-2575
Florida	2584 Sand Hill Point Circle Davenport, FL 33837 (863) 420-1100 Fax (863) 424-1160
Georgia	111 Woodstone Place Dawsonville, GA 30534 (678) 725-8852 Fax (210) 349-8724
South Texas	PO BOX 125 206 Doral Drive Portland, TX 78374 (361) 563-5599 Fax (361) 643-6533
This drawing is the property of Chandler Signs, LLC All rights to its use for reproduction are reserved by Chandler Signs, LLC	
FINAL ELECTRICAL CONNECTION BY	



HIS SIGN IS INTENDED TO BE INSTALLED VACCORDANCE WITH ARTICLE 600 OF THE JATIONAL ELECTRICAL CODE AND/OR OTHER VPULCABLE LOCAL CODES. THIS INCLUDES ROPER GROUNDING & BONDING OF THE SIGN. IGN WILL BEAR UL LABEL(S).